

Memory Verse:

Romans 15:13
"May the God of hope fill you with all jo the hope fill you with all you with al

Bible Story:

Jesus Meets by a Pool (Joh 1-9)

Song Sugartion

The Standard of the Lord I House of the Lord in Jerus ace Like a River There was My Heart I Will English Standard in Stanlight

Preparatory Considerations:

- 1. This class is divided into the block of instruction. To ensure that all the material is covered, you will want to consider carefully each block of instruction or class.
- 2. Read all the Scripture reference lesson
- 3. Make sure that all materials are whose I for the students' use. The following materials will be required for this class:
 - Student Rooks
 - Vis——Memory Verse Sign Posts and Boomerang, Kangaroo reproducible; Story Time Bible Book; Story and Hop! Kingaroo puppets
 - esson Ine—Lesson One Memory Verse Trail Sign; Turnabout People
 - ماock
 - ್ಯsors (Blo e)
 - three e Cock Five)



HOP TO IT!

- Welcome students.
- Record attendance.
- Introduce the theme.



GREETING

Begin by welcoming the students to Turnabout Pointe. G'Day, mates! That's how we say Welcome here in the Land Down Under. That's Australia to you Yanks. Do you know where Australia is? (Response) It's all the way on the other side of the world. That's why most folks call it the Land Down Under.

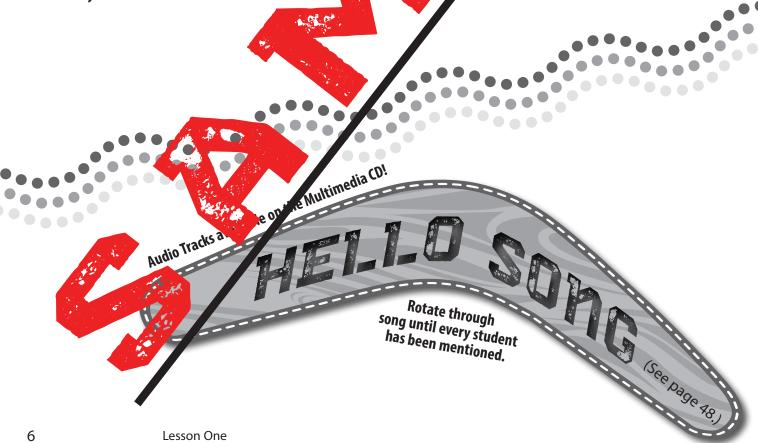
Not only is Australia on the opposite side of the world, it is also different from the States in lots of ways. Did you know that the water in Australia spins the opposite way when it goes down the drain? The stars in the sky look totally different than they do in the States. And Australians speak English, but it's unlike any English you may have heard before.

Australia is a land chock-a-block—that means full—of strange and wonderful animals. Do you know what mals you can find in Australia? (Response) What to animals do you think you would find in the Outper (Response) Good on ya! We can find hopping kang and cuddly koalas in the Outback.

Introduce yourself and any co-teachers as Trekking Guides. Then continue by explaining the theme of the VBI series. In this VBS, each one you is going to a bushwalker. A bushwalker is a cacker what his ing through Australia. Australia was a cacker what his ing through greet friends and strain to the big smile and a G'Day, Mate! Let's try it tog the response) G'Day, Mate!

The Land Control of the perfect place to learn about Jesus and it is met people, be turned their lives upside and it is out. He completely turned their lives to the control of the contro


Okay, bus 15 ker. Are you read to lace up those hiking boots and his the trail? (Response) Good on ya! That's the Australian way of saying, Good job! Before we start our rek, let's sing a song that will help us to remember everyones, name.





• Discuss how it feels when we feel that no one sees us.

- · Learn that Jesus always sees us.
- Introduce Memory Verse.



Bring a mask, hood, or other object used to hide your face to class with you.

Do you like to make faces? Raise your hand if you like to make funny faces. (Response) Great! Show me your best sleepy face. (Response) Wow! Those are great faces. Show me your best silly face. (Response) Those are some really silly faces.

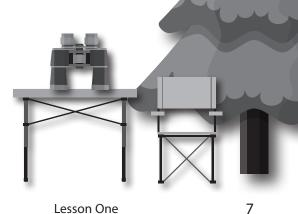
I am going to make a few faces, and I want all of you to guess what type of face I am making. Okay? You will have be good guessers, though, because I am going face so that you cannot see it. Are you read or mask to hide your face. Make a face that of happy, sad, surprised, angry, excited, or any face you Allow the students to guess what emotion you are expre-Then pull off the hood or mask to reveal your face. Repeat this action two or three times. Finally, repeat the action while making a sad face. Once you rev the lesson.)

I a lot gout how other are feeling just by looking, the dayes, can't you'lt is naru to tell, the head medical receiling if we do not see them. Sometimes, people good see the door and do not take the time to look around at others to see feeling.

Have you ever been zally sad about something, but no ody else knew ? Have you ever felt really bad and thought that not me else even cared? (Allow responses, if any 5.) we feel like no one else can even see us timus, we feel like no one else can even see us, don't

Did you know that there is Someone who always know how you feel? Did you know that there is Someone who always sees you and knows when a are sad, lonely, or hurting? That's right, and that omeone is Jesus. Even if no one else knows how you feel, Jesus knows, and He wants to help you. Today, we are going to learn how Jesus helps us when we are feeling sad or lonely.





MEMORY VERSE

You will be making a *Memory Verse Trail Sign* using the visuals from the Visual Aid Packet. You could attach the pieces to a bulletin board or affix them to a wall. Prepare your bulletin board with a red and yellow background to look like the Outback. You could add a small billabong with blue pond and green and brown trees. Cut out the pieces of the sign post and the Memory Verse Boomerang. Piece the posts together, and attach the Memory Verse Boomerang at the top of the post. If you use a bulletin board, you could start the sign posts at the floor, affixing the posts to the wall and then up onto the bulletin board.

Cut out each of the *Memory Verse Trail Signs*, but do not add them to the sign post yet. Have the *Memory Verse Sign* for Lesson One with you at this time. You will also want to make copies of the *Kangaroo* reproducible page, one for each student. Write each child's name on their *Kangaroo*. Gather the students at a table, and give them crayons or markers, so they can color their *Kangaroo* as you talk.

Okay, bushwalkers. It is time for us to learn a very important Bible verse. Show the Memory Verse Trail Sign for Lesson One. Our Bible verse can be found in Romans 15:13. It says, "May the God of hope fill you with a very and peace in believing." Have you ever felt helpless like you don't know what to do the toturn? The make you have an empty feeling inside. This verse tells us that God wants to fill the peace of the hope. When we believe in Him, we will be happy and filled with peace. Jesus can help from Helpless to Hopeful. (Attach the Memory Verse Trail Sign to the bulletin board.) Let's say our Bible gener. Repeat after me...(Say the memory verse slowly, allowing students to repeat) Good on ya! Every the said the memory verse so that means everyone gets to place a Kangaroo on the bulletin board. Help each child to attach their Kangaroo near the Lesson One Memory Verse Trail Sign.



BIBLE STORY TIME

- Discover what happens when Jesu ts are by a Pool.
- Explore how Jesus can help us **Turn** Howess to Hopefu

Prepare the students for the Bible story. Okay, but the stories in this VBS will be stories about when Jesus met someone p to Turn sout. The first story we will hear is about when Jesus met a man by a pool. Before we begin, less than 15 years of the Bible story. All our Bible stories in this VBS will be stories about when Jesus met a man by a pool. Before we begin, less than 15 years of the Bible story. All our Bible stories in this VBS will be stories about when Jesus met a man by a pool. Before we begin, less than 15 years of the Bible story. All our Bible stories in this VBS will be stories about when Jesus met a man by a pool. Before we begin, less than 15 years of the Bible story.



JESUS MEETS A MAN BY A POOL

Remove the Story Time Bible Book from the Visual Aid Packet. Turn to the first group of pictures, and show the corresponding pictures as you read the following story. Scriptural reference: John 5:1-9

PICTURE ONE

Jesus loved to help people. Everywhere He went, Jesus looked for people who needed Him. He turned their lives about and helped people to change. He made their lives better than they were before.

One day, Jesus was in a city called Jerusalem. Can you say, Jerusalem? (Response) Good on ya! Jerusalem was a big city, and there were many people who lived there. Some of the people who lived in Jerusalem were very sick. Some of them could not see, and others could not walk.

Many of the sick and hurting people would spend their declared beside a pool of water in Jerusalem. The pool of water water edding Pool of Bethesda. Can you say, Bethesda? (Response) Good on yo. You are doing a great job of listening!

The sick people believed that the stand of Bethes in culd hake them well. Even though they believe him was not at king, very well. There were still many sick and hur. There were still many sick and hur. The well was not at the six and surround the edge of the pool. One day, while Jesus the structure, He walked by the Pool of Bethesda and saw all the six and surring people.

PICTURE 100

One of the people sitting beside the Pool of Bethesda was a man who could not walk. This man had been sick for 38 years. Can you imagine not being able to stand or walk for 38 years? Like all the other sick and hurting people, be probably sat beside the pool for many days but still work well.

when the water and say the man, and He wanted to help to be a walked up to the man and asked him, "Do you wanted to walk very badly, to be to d Jesus that he had no one to help him. "I cannot walk, and I do not have any friends to help me into the water," the man said.



PICTUR THIS

Je the man to walk.

Jesu said to the man, "Get up, pick up your bed, and wark." At that moment, the man stood up for the first time it many years. He picked up the bed he had been lying on for so long, and he began to walk. He must have been so happy! Jesus had not only healed the man's legs, but He had changed the man's entire life. From now on, the man would not have to sit by the pool every day. He could work. He could run. He could do what ever he wanted to do. When Jesus met the man by the pool, He turned his life about. The man changed from helpless to hopeful. When Jesus meets us, He turns our lives about too!

REVIEW QUESTIONS

- 1. Why the pool of Bethesda? They believed the pool could heal ther
- 2. Whom a Jesus seem the ool of Bethesda? A man who could not walk
- 3. How long had seen crippled? 38 years
- **4. What did Jesus Athernan?** "Do you want to be made well?"
- **5. How did the man an ever Jesus' question?** He said he had no one to help him.
- **6. What did Jesus do or the man who could not walk?** He healed him, enabling him to walk.

9



TRAVEL LOG

Allow the students to complete the Bible Story Activity from Lesson One in their Student 505.

AUSSIE ACTIVITIES

- · Reinforce the lesson.
- Create a hands-on learning experience that will solidify the lesson in the students' min
- · Have fun!

The following activities are all designed with the same purpose in mind—to reinforce the lesson. The not sted in any certain order; there are a number of ways you can choose to coordinate them. Depending on the number of stylents, the number of teachers available, the size of your classroom, and the time allotment, you must be perform these activities one at a time with the entire class or separate your class into small groups and rotate through the performance of the performance of the performance of the lesson. The performance of the per

JESUS SEERME

Materials needed: blanket

This activity works best for classes with a large number of the Aave your students stand in a circle, facing inward. Choose one student to pretend by Jesus." This student should leave the circle and close his eyes so that he cannot see what he other students are doing.

Select one student to hide this the state of the floor with a blanket draped over her. While "Jesus" still has his excessed of the state of the stat

If "Jesus" guesses correctly, the hiding sturent should remain where she is. If "Jesus" guesses correctly, (Nora) should throw off the blank upon the blank

ASK: We chard to select the who has missing? What if we had many more children in the circle? Would it have been more control of which is missing? In our Bible story, the man who could not walk had been sitting beside the pool for the selection of lends to sit with him. During that time, many people probably walked right by him, never even looking at an or noticing him. But when Jesus walked by, even among the great crowd of people, Jesus saw the man. Jesus the selection of us, too. Even in a large crowd of people, Jesus sees us. He always knows when we are sad or hurting. Isn't that good news?



GET UP AND WALK



Have your students sit on the floor in a circle, facing inward. Some your students what Jesus told the man who could not walk? (Response) and told man to, "get up and walk!" I'm going to walk around the circle. It would and say, "Stay," you should stay where you are. If I touch your heavup and walk," you should follow me around the circle.

Move around the circle, choose a student by saying, **Get up and walk** when ou tap their head, and lead them around the circle. When you get back to their spot in the circle, help them to recite the Memory Versetten have them a to play. Move through the activity several times, until students to play. Then allow the students to take turns being "it."

TURNABOUT PEOPLE

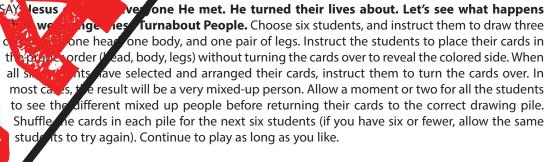
Materials needed: Visual Aid marked Lesson One—Turnabout People scissors three envelopes

Before class, remove the Visual Aid titled **Turnabout Pec** to rom the state of Packet. Cut along the provided lines, separating the Visual Aid into a vidual cest six heads, six bodies, and six pairs of legs. There are also the with each stack of pieces. Using three separations are the provided and the provided

Reassemble the poster, on a table so your students called the **Turnabout People** should look like. Then collect the cards, making sure to keep like the day of the like. Place the title cards on a table. Shuffle each stack of pieces separately. Place each stack of pieces below the correct title card, face-down.

You may want to write the titles (Heads, Bodies, Legs) on the back of the cards to help you keep them straight.

11



AY: That was silly, wasn't it? We changed how these *Turnabout People* looked on the outside. And not always for the better. Jesus changes us on the inside. He changes how we think and how feel about others. And His changes are always for the better. Read 2 Corinthians 5:17. Because of Jesus, we can become a new creation. Jesus can turn our lives about and make us better.

Lesson One



KANGA-REVIEW!

- Review the Bible story, Jesus Meets a Man by a Pool.
- Explore how Jesus shows He is our friend.
- Explain that Jesus can give us hope when we feel helpless.

Before class, remove the two *Kangaroo puppets* from the Visual Aid Packet, and glue a craft stick to the backet, the puppers to help you review the Bible story.

Arrange the chairs in a circle and have your students take a seat. Attention, bushwalkers! Who here thinks they to a good listener? (Response) Let's see who has been a good listener during VBS today. We are going to have a Kanga-review! I'm going to talk about things we learned today. If I say something that is true, each of you will stand up and have like a kangaroo to another chair. You can hop to a chair next to you or a chair all the way are so the circle, but have to hop to a new chair. If I say something that is not true, you should stay in your chair and significantly.

Let's have a practice round. Are you ready? First question, you are old enough to drive a property of the still. Hold up the Stop! Kangaroo puppet.) Good on ya! Let's try again. You have a belly button. (Students of the start up and hop like a kangaroo until they have all switched places. Hold up the Hop! Kangaroo puppet.) Good on ya! Let's sort the Kanga-review!

- 1. Jesus stopped to help a man who was blind. (Stop!)
- 2. Jesus stopped to help a man who could not walk. (Hop!)
- 3. The man told Jesus to leave him alone. (Stop!)
- 4. The man told Jesus he had no one to help him. (Hop!)
- 5. Jesus helped the man to go down into the water. (Stop!)
- 6. Jesus helped the man by telling him, "Get up and walk," healing to help the man by telling him, "Get up and walk," healing to help the man by telling him, "Get up and walk," healing to help the man by telling him, "Get up and walk," healing to help the man by telling him, "Get up and walk," healing to help the man by telling him, "Get up and walk," healing to help the man by telling him, "Get up and walk," healing to help the man by telling him, "Get up and walk," healing to help the man by telling him, "Get up and walk," healing to help the man by telling him, "Get up and walk," healing to help the man by telling him, "Get up and walk," healing to help the man by telling him, "Get up and walk," healing to help the man by telling him, "Get up and walk," healing to help the man by telling him, "Get up and walk," healing the healing him, "Get up and walk," healing the healing him, "Get up and walk," healing him,
- 7. Jesus did not change the man's life. (Stop!)
- 8. Jesus knows when I am sad and lonely. (Hop!)
- 8. Jesus always sees me and wants to help me. (H

Does anyone remember our Memory Verse? "May the complete you with all joy and peace in believing," Romans 15:13. I am filled with hop it mow to supplie you with all joy and peace in believe that He cares for me. I know to supplie you with all joy and now to supplie you with all joy and peace in believe that He cares for me. I know to supplie you with all joy and now to supplie you with all joy and peace in believing," Romans 15:13. I am filled with hop it mow to supplie you with all joy and peace in believing," Romans 15:13. I am filled with hop it mow to supplie you with all joy and peace in believing," Romans 15:13. I am filled with hop it mow to supplie you with all joy and peace in believing," Romans 15:13. I am filled with hop it mow to supplie you with all joy and peace in believing," Romans 15:13. I am filled with hop it mow to supplie you with all joy and peace in believing, "Romans 15:13. I am filled with hop it mow to supplie you with all joy and peace in believing," Romans 15:13. I am filled with hop it mow to supplie you with all joy and peace in believing, "Romans 15:13. I am filled with hop it mow to supplie you with all joy and peace in believing," Romans 15:13. I am filled with hop it mow to supplie you with all joy and peace in believing, "Romans 15:13. I am filled with hop it mow to supplie you with all joy and yo



Audio Tracks available on the Multimedia CD!



TRAVEL LOG

ow the students to complete the Application Activity from Lesson One in their Student Books.